Departmental Spending

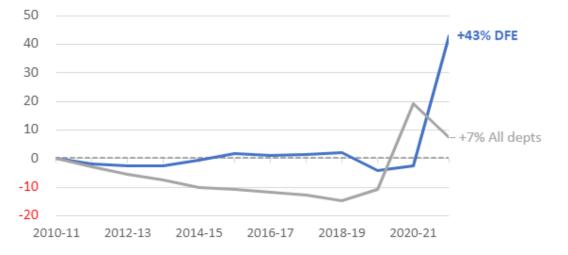
Department for Education (DfE)



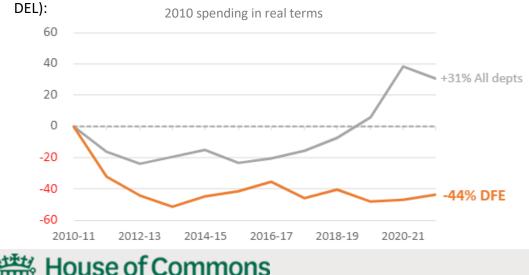
Strengthening scrutiny through specialist support

Long-term trends in DfE's spending (in real terms)

Percentage change in day-to-day spending compared to 2010 (Resource DEL):



Percentage change in investment spending compared to 2010 (Capital



ttees

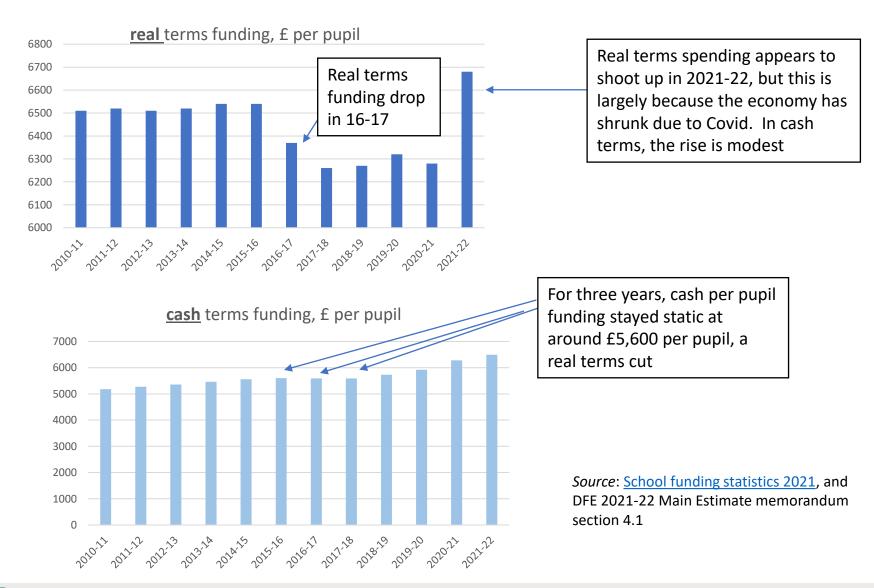
Day-to-day spending trends

- DFE'S day- to- day real terms spending has largely stayed static over the last ten years. Schools spending fell in real terms and other spending rises, including student loan impairments, have offset this within the totals (see next slide)
- The big increase in real terms spending in 2021-22 is likely to be a blip- a result of the impact of a contracting economy on the GDP deflators used to calculate real terms spending

Investment spending trends

Capital spending fell after 2010-11 and has remained broadly static in real terms since 2012-13, but at a lower level than previously.

Schools per pupil funding fell in real terms after 2015-16 and is only now rising again





How is DFE's day-to-day spending changing in 2021-22?

DFE's day-to-day budget is increasing by £1953.2 million (+2.2%) compared to 2020-21

100,000

90,000

More money for schools and 16-19 education

Changes in Day-to-day (Resource DEL) budget in £m since final budget for 2020-21 2,500 Resource DEL budget in £m 197 Core spending Covid-19 243 2,000 392 -313 1,434 1,500

16-19 education

Changes in 2021-22

Schools

Covid-19 funding

• The spending review provided £1 billion less in Covid -19 support for 2021-22 compared to 2020-21. This funding has since been topped up by some additional catch up funding of £122 million

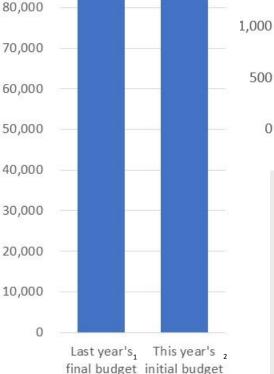
apprenticeships

further education

Other funding

Core schools funding continues to rise, and translates into a cash per pupil rise of £210 per pupil or 3.3%, compared to 2020-21

Money for apprenticeships is largely brought forward from 2020-21 due to underspends caused by Covid lockdowns



ouse of Commons mmittees

1,953

Total change

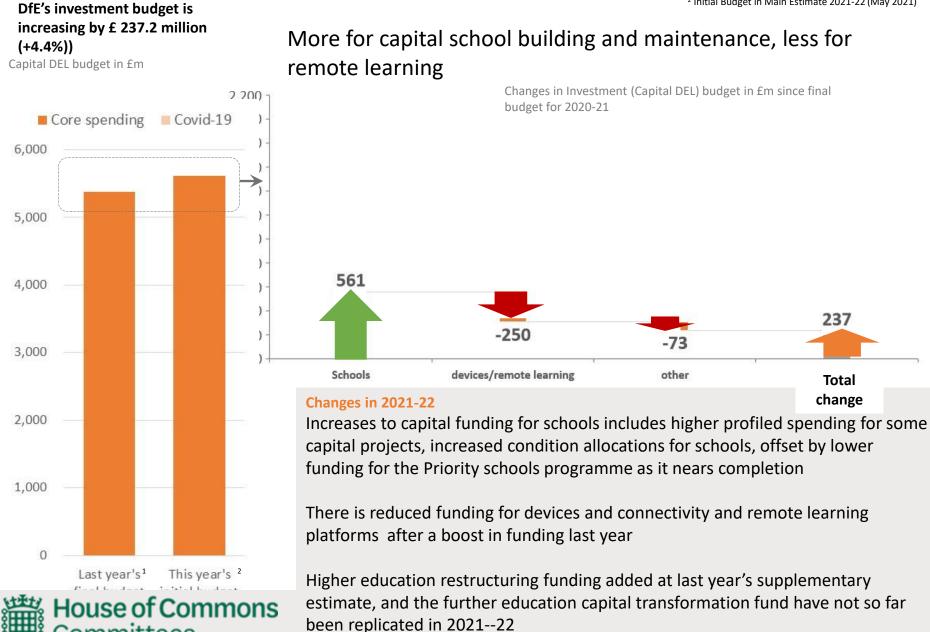
Tatal

early years and other

How is DFE's investment spending changing in 2021-22?

rees

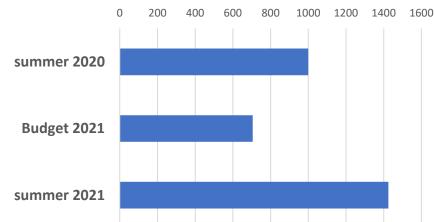
¹ Final Budget in Supplementary Estimates 2020-21 (Feb 2021)) ² Initial Budget in Main Estimate 2021-22 (May 2021)



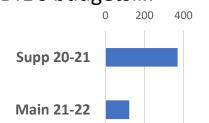
DfE

Catch-up funding

Education catch- up funding announced, £ million



But only some only some of this money appears to have been added to DfE's budgets....



More funding will be added in 2021-22 Supplementary estimates; and £400 million of Covid -19 funding awarded in Spending Review 2020 – and already in the baseline -may also relate to catch up funding

House of Commons Committees

June 2020:

£1,000 million, comprising

- £650 million for a catch-up premium (£80 per pupil most schools; £240 per pupil special schools)
- £350 million for National Tutoring programme

Budget 2021:

Further £705 million, comprising

- £302 million recovery premium (average £6k per primary, £22k per secondary school)
- £200 million for summer schools
- £203 million for tutoring (£83 m National Tutoring programme; £102 m 16-19 Tuition fund; £18m early years language development)

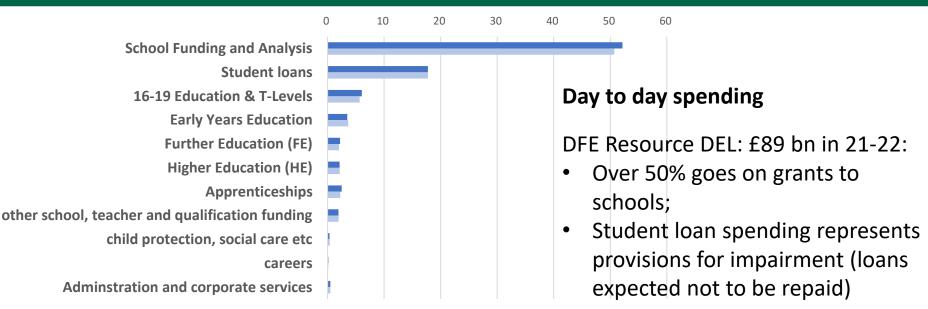
June 2021:

Further £1,425 million, comprising

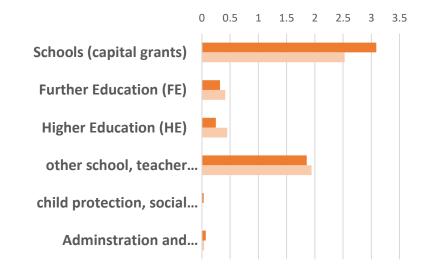
- £218 million for National tutoring Programme
- £579 million for local tutoring provision
- £222 million for 16-19 tutoring
- £153 million training for early years staff
- £69 million early career framework reforms
- £184 million middle and late career national professional qualifications

louse of Commons

mmittees



2021-22 2020-21



Investment spending

DFE Capital DEL: £5.6 bn in 21-22

- Includes spending on school and other education infrastructure
- Funding for IT equipment for home learning (reduced in 21-22)

DfE

DFE's spending: looking ahead

The most recent forward spending plans were published in **Spending Review 2020**, with some further announcements in **Budget 2021**. Due to uncertainty caused by Covid-19 plans were only given for 2021-2; for 2022-23 (schools only); and a small element of capital spend on FE colleges up to 2024-25

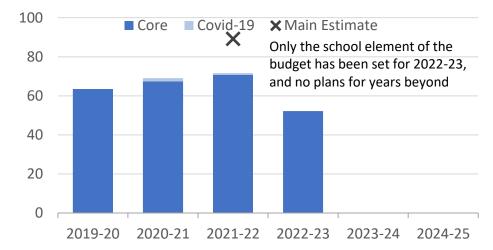
Day-to-day spending:

The 2020 Spending Review set Resource DEL baselines for 2021-22, and for schools only for 2022-23, a 4.8% cash increase

This does not include further catch up funding since announced (eg March 21, June 21)

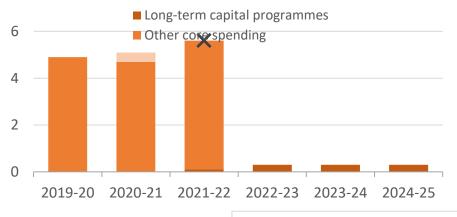


included for 22-23 and beyond is ringfenced for the further education college estate capital spending



£ billion, Resource DEL budget excluding depreciation

£ billion, Capital DEL budget

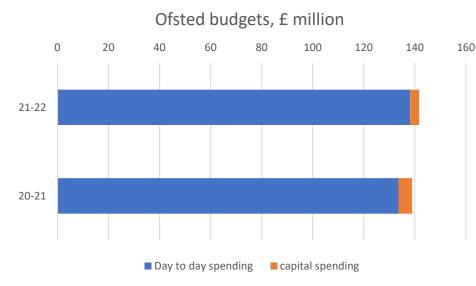


Core spending on top of these programmes has not been announced

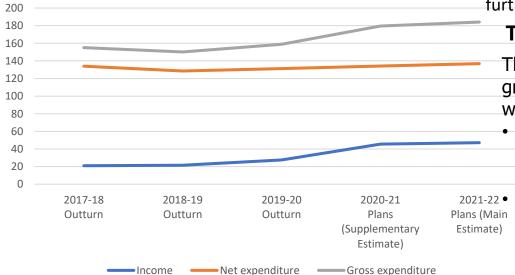
*May involve day-to-day and investment spending over several years



Strengthening scrutiny through specialist support



Ofsted income and expenditure (£m)



nmons

Ofsted: 21-22 spending compared to 20-21

Ofsted's budget increases from £138.9 million in 20-21 to £141.7 million in 21-22:

- £1.5 million of this is for investigation and inspection of unregistered schools (previously in DfE's budget)
- £0.8 million is for investigation and inspection of unregistered child social care providers
- There will be new spending on inspection of teacher education programmes and online school providers
- An £18 million underspend for 20-21 occurred due to pauses in inspections due to lockdowns

In addition to this voted funding, Ofsted expects to receive £47.2 m income (fees from social care, early years providers and independent schools), funding further expenditure

Trends

There was a significant increase in income and gross expenditure from 2020-21 onwards. This was for new areas of work including

 Investigation/inspection of unregistered education and care providers, and apprenticeship training providers, and
inspection of outstanding schools and Further Education and Skills (FES) providers

that were previously exempt from inspection